

HRB SERIES Plate Roll Bending



MRB & MRB-S SERIES Motorised Plate Roll Bending



- Strong
- Precise
- Efficient
- Fast
- High Repeatability





DURMA The Winning Force



As a total supplier for sheet metal manufacturing with almost 60 years of experience, Durma understands and recognizes the challenges, requirements and expectations of the industry.

We strive to satisfy the ever higher demands of our customers by continuously improving our products and processes while researching and implementing the latest technologies.

In our three production plants with a total of 150.000 m², we dedicate 1,000 employees to delivering high quality manufacturing solutions at the best performance-to-price ratio in the market.

From the innovations developed at our Research & Development Center to the technical support given by our worldwide distributors, we all have one common mission: to be your preferred partner.

Present Durmazlar machines with **DURMA** name to the world.





High technology, modern production lines



Top quality components



High quality
machines designed
in R&D Centre



HRB-4 Series Plate Rolls

"Fast, Accurate and Easy to Operate"

Four plate rolls are more precise, productive, versatile, faster, safer and easier to operate than three roll machines.

They are less dependent on operator competence.

Ideal for bending plates up to 200 mm thick.



Fast and Reliable

Efficient Cycle Times

User Friendly, Easy to Operate


Increased Productivity

Up to 200 mm Bending Thickness

Finest Bending Performance

"Durma always strives to be your preferred partner"

Robust machine body and construction ensure long machine life and low maintenance. High torque drive system allows HRB to achieve shorter cycle times. User friendly control units makes it possible to be less dependant on operator competence.



General Specifications

- Up to 8000 mm Bending Lenghts
- Up to 200 mm Bending Thickness
- · Accurate, Easy to Operate, Fast and Reliable
- Flat zone of the part is minimized
- · Pre-bending, conical bending and ellipse bending can be done easily
- Double pre-bends (both ends) in one pass
- The sheet reference is maintained by tightening of top and bottom rolls
- Most desirable bending operation for CNC applications
- More efficient for cycle times
- · Hydraulic and electrical systems have been safeguarded from overloading and require minimum maintenance.
- · Hydraulic and electrical components are modual and designed according to world standards

HRB Series Standard Features

Robust Body Structure

Machine's body is strengthened and lowered to minimise the twists and deformation. Machine body, frame and steel bar connections are stress relieved after the welding operation.



Planetary Swing Rolls System

Side rolls are guided by swing beds which allows them to act as 2 independent axes moving on curve shape orbits. Side rolls are approaches to the top roll on curve movement which allows to get perfect prebendings as well as spring back minimisation. (Rectilinear Rolls System designed for top roll dia more than 460 mm)



High Torque Drive System

High Torque Drive System enables Durma roller bending machines to bend metal sheets with less steps. HRB-4 machines has top and bottom rolls powered by planetary reducer, hydraulic motor and gear system. HRB-3 machines has top and side rolls powered by planetary reducer, hydraulic motor and gear system. Strong Hydraulic Brake system does not allow the sheet to slip back. Pressure safety valves are protecting the hydromotor and other components from overloads and peak pressures.





Hydraulic Opening

Hydraulic opening drop-end for easy remove completed the bending.




HRB Series Standard Features

Conical Bending System

Strong body and angular bottom and side rolls enables to easily conical bend materials. While machine machines in the market bends conical 3 times of top roll diameter, Durma HRB

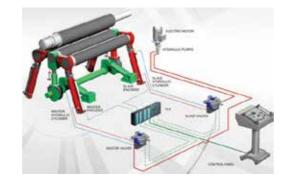
machines can bend 1.5 times easily.



Synchronized Rolls System

Side rolls triggered by 4 different strong hydraulic cylinders. Syncronisation between Thanks to high prrecision load holding valves.


Bottom roll tightens different thickness of sheets without deformation and taking to the consideration of its paralelism by hydraulic adjustable pressure torsion bar.



Hardened Rolls And Crowning System

Highly durable carbon steel (C45) rolls are machined by CNC Lathes with high precision without creating notch effect.

Working surfaces of the rolls are induction hardened to HRC 54±2. Rolls are machined as crowning shape to compansate the deflactions on the rolls during the bending.





Strengthen Bearing System

Rolls are guided with spherical roller bearings and bronze housings. Guiding system requires less lubrication and keeps it precision in long term.



Hydraulic System

Rolls are positioned by hydraulic components. The precision of axes are maintained through the use of Bosch Rexroth valves. Pressure safety valves protect against peak pressures and overloads.



Electrical and Electronic System

Electrical system is designed compatible with CE safety regulations. The system consists of well known electrical components. The system is protected by current overloadings for its components, power supplies and motors.



User Friendly Control Unit

The standard control unit ensures that machine's bottom and side rollers operate smoothly.







User Friendly Control Unit HRB-4

HRB Series Optional Features

NC Control Unit (HRB-4)

In addition to standard user friendly control unit, all bending steps are recorded for operator in teaching mode. All recorded movements can be repeated using automatic mode. NC control system has capacity to save 70 programs up to 100 steps each.



CNC Control Unit (HRB-4)

CNC control unit features a graphical control system that enables the operator to realize the bending step by step or automatically calculate bending process. It includes a bending library that features polysentric and ellipse bending shapes.



Vertical and Side Support System

Optional hydraulic side and vertical supports the sheet's stretch and prevent deterioration of the bending form in big shaped bending.

Moveable gauges with hydraulic double cylinders are produced from St52 steel construction. Sheet is easy sliding movement on supports by support rollers which is housing by bearings.

Each support can be controlling from control panel separately. It is possible to vertical support's capacity is to provide Ø 2000 mm to Ø6000mm sheet and 4 ton to 6 ton capacities. Vertical and side support system can be controlling automatically NC mod in CNC and NC machines.



Especially the during bendings of the large diameter and thin metarial ellipse, paralel corners and polycentric shaped may effect the precisions and can cause deformation of the metarial, when there is not enough support

from the standard sheet support systems the double knuckle side support system may interfere and provides a pricise and perfect bendings, if neeed the sizes of these support can be build according to the customers request.



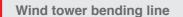
DURMA 11 DURMA

HRB Series Special Features


Full automatic bending line with loading and unloading



Anguler Material Feeding System







Material Feeding and Lip Alignment System

With the long and large sizes of metal sheets there may always have difficulties to providing the accuracy, placing and keeping the control of the product. Robust Bearing and housing bearing will provide smooth movement towards the machine, motorized or manual feding tables also ensures the reduction of time and easy process. Opposite hydraulic cylinders will provide correctioning and will also help with the straightness or if needed conical bendings can be adjusted.



Special solution for corrugated sheet



Automatic Sheet Extraction System



12 DURMA 13 DURMA

Standard & Optional Equipment

Standard Equipments

PLC control system
Adjustable turning speed

Conical bending

Induction hardened rolls

Stress relieved steel construction body

High tensile carbon steel rolls

Sealed spherical roller bearings

2 rolls drive system (Upper roll Ø 200 mm - Ø 460 mm)

4 rolls drive system (Upper roll > Ø 460 mm)

Fixed top roll (Upper roll Ø 200 mm - Ø 460 mm)

Hydraulic opening cover

Welding possibility on the machine

Electronic synchronized rolls

Mechanical synchronized bottom rolls

Adjustable pinching pressure

Overload protection

Safety wire around the machine and emergency stop button on control panel

Manual lubrication

User manual

CE

Optional Equipments

NC Control Unit

CNC Control Unit

Polished rolls

Hydraulic vertical support preparation (Full / Mechanical)

Hydraulic vertical support

Side support preparation (Full / Mechanical)

Hydraulic side supports

Hydraulic side supports with double joint

NC included side and vertical supports

Interchangable top roll

Oil cooling

Oil heating

Automatic centralized lubrication system

Plate feeding platform with alignment unit

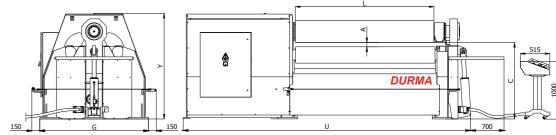
Special plate support systems

Loading, unloading systems

Seperate power cabinet

Special solutions for wind tower projects

HRB-4 Technical Specifications



	150		G		.50				,				/00		
	Bending Lenght	Ø Dmin Ødx5 Ødx1,5 Ødx5 Ødx1,5													
HRB-4 type		Bending Capacities	Bending Capacities	Pre-Bending Capacities	Pre-Bending Capacities	Top Roll	Bottom Roll	Side Rolls	Lenght	Width	Height	Working Height	Weight	Motor Power	Hydraulic Tank Capacity
	L (mm)	s (mm)	s (mm)	S (mm)	S (mm)	Ø (mm)	Ø (mm)	Ø (mm)	U (mm)	G (mm)	Y (mm)	C (mm)	(kg)	(kW)	I
HRB-4 15150	1550	6	5	5	4	150	150	130	3100	970	1140	875	2490	5,5	90
HRB-4 15170	1550	8	6	6	5	170	170	150	3100	970	1140	865	2850	5,5	90
HRB-4 20150	2050	5	4	4	3	150	150	130	3600	970	1140	875	2600	4	90
HRB-4 20170	2050	6	5	5	4	170	170	150	3600	970	1140	865	2750	5,5	90
HRB-4 20200	2050	8	6	6	5	200	200	190	3830	1160	1200	840	4350	7,5	160
HRB-4 20220	2050	10	8	8	6	220	220	180	3830	1160	1200	830	4650	7,5	160
HRB-4 20240	2050	13	10	10	8	240	240	190	3830	1160	1200	820	5000	11	160
HRB-4 20260	2050	16	13	13	10	260	260	230	4260	1660	1600	1160	7800	15	400
HRB-4 20270 HRB-4 20280	2050	18	15	15	12	270	270	230	4260	1660	1600	1155	8050	15	400
HRB-4 20280 HRB-4 20300	2050	20	16	16 18	13 15	280 300	280 300	240 240	4260 4260	1660 1660	1600 1600	1150 1140	8300 8800	18,5 18.5	400
HRB-4 20320	2050	25	20	20	16	320	320	250	4260	1660	1600	1130	9100	22	400
HRB-4 20340	2050	28	23	23	18	340	340	260	4260	1660	1600	1120	9800	22	400
HRB-4 20360	2050	30	25	25	20	360	360	270	4510	2060	2050	1510	14200	30	600
HRB-4 20380	2050	40	30	30	25	380	380	290	4510	2060	2050	1500	15100	30	600
HRB-4 20400	2050	45	35	35	30	400	400	300	4510	2060	2050	1490	16000	37	600
HRB-4 20460	2050	50	40	40	35	460	460	380	4710	2210	2170	1590	18000	45	800
HRB-4 25200	2550	6	5	5	4	200	200	190	4330	1160	1200	840	5000	7,5	160
HRB-4 25220	2550	8	6	6	5	220	220	180	4330	1160	1200	830	5350	7,5	160
HRB-4 25240	2550	10	8	8	6	240	240	190	4330	1160	1200	820	5700	11	160
HRB-4 25260	2550	13	10	10	8	260	260	230	4760	1660	1600	1160	8650	15	400
HRB-4 25270	2550	15	12	12	10	270	270	230	4760	1660	1600	1155	8950	15	400
HRB-4 25280	2550	16	14	14	12	280	280	240	4760	1660	1600	1150	9300	18,5	400
HRB-4 25300	2550 2550	20 23	16 18	16 18	13 15	300 320	300 320	240 250	4760 4760	1660 1660	1600 1600	1140 1130	9800 10500	18,5 22	400 400
HRB-4 25320	2550	25	20	20	16	340	340	260	4760	1660	1600	1120	11200	22	400
HRB-4 25340 HRB-4 25360	2550	28	23	23	18	360	360	270	5010	2060	2050	1510	15200	30	600
HRB-4 25380	2550	30	25	25	20	380	380	290	5010	2060	2050	1500	16050	30	600
HRB-4 25400	2550	40	30	30	25	400	400	300	5010	2060	2050	1490	16600	37	600
HRB-4 25460	2550	45	35	35	30	460	460	380	5210	2210	2170	1590	20000	45	600
				-		000	000	100	1000	1100	1000	000	E000		100
HRB-4 30220	3100 3100	6	5	5	5	220 240	220 240	180 190	4880 4880	1160 1160	1200 1200	830 820	5900 6450	7,5	160 160
HRB-4 30240	3100	10	8	8	6	260	260	230	5310	1660	1600	1160	9700	15	400
HRB-4 30260 HRB-4 30270	3100	13	10	10	8	270	270	230	5310	1660	1600	1155	10050	15	400
HRB-4 30280	3100	15	12	12	10	280	280	240	5310	1660	1600	1150	10550	18,5	400
HRB-4 30300	3100	16	16	14	12	300	300	240	5310	1660	1600	1140	11100	18,5	400
HRB-4 30320	3100	20	16	16	13	320	320	250	5310	1660	1600	1130	11400	22	400
HRB-4 30340	3100	23 25	18 20	18 20	15	340 360	340 360	260 270	5310 5560	1660 2060	1600 2050	1120	12000 16750	22 30	400 600
HRB-4 30360	3100 3100	28	23	23	16 18	380	380	290	5560	2060	2050	1510 1500	18000	30	600
HRB-4 30380 HRB-4 30400	3100	30	25	25	20	400	400	300	5560	2060	2050	1490	18800	37	600
HRB-4 30460	3100	40	30	30	25	460	460	380	5760	2210	2170	1590	22000	45	600
HRB-4R 30460	3100	45	35	35	30	460	440	360	5690	2280	2375	1770	31500	37+22	850
HRB-4R 30480	3100	50	40	40	35	480	455	370	5690	2280	2375	1760	35000	45+22	850
HRB-4R 30520	3100	60	45	45	40	520	500	410	6085	2630	2790	2045	45000	2x37+30	1100
HRB-4R 30580	3100	70	55	55	45	580	560	440	6085	2630	2790	2015	50000	2x37+30	1100
HRB-4R 30650	3100 3100	80 100	60 80	60 80	50 70	650 760	610 720	500 600	6370 7100	3240 3800	3660 4290	2825 3333	72000 110000	2x45+11 2x55+11	1700 2200
HRB-4R 30760	3100	100	00	00	/0	700	120	000	/100	3000	4230	3333	110000	ZX33+11	2200
HRB-4 40280	4100	8	6	6	4	280	280	240	6310	1660	1600	1150	11600	15	400
HRB-4 40320	4100	10	8	8	6	320	320	250	6310	1660	1600	1130	14000	18,5	400
HRB-4 40360	4100	12	10	10	8	360	360	270	6560	2060	2050	1510	19500	22	600
HRB-4 40380	4100	16	12	12	10	380	380	290	6560	2060	2050	1500	20500	30	600
HRB-4 40400	4100	20	16	16	12	400	400	300	6560	2060	2050	1490	22000	37	600
HRB-4 40460	4100 4100	25 30	20	20 25	16 20	460 460	460 440	380 360	6760 6690	2210 2280	2170 2375	1590 1770	25000 39000	45	600 850
HRB-4R 40460	4100	40	30	30	25	460	440	360	6690	2280	2375	17/0	43000	37+22 45+22	850 850
HRB-4R 40480 HRB-4R 40520		45	35	35	30	520	500	410	7085	2630	2790	2045	50000	2x37+30	1100
11110 411 40320			1		50				. 500						

Bending capacies valid for multisteps bending method.

Technical datas can be changed by DURIMAZLAR MAK.SAN.TIC.A.S. without notice.

Reproducing and releasing without getting permission from DURIMAZLAR MAK.SAN.TIC.A.S. are prohibited.

The mentioned values above is only works for 240 N/mm² offerent material and widths; can be calculated by DURIMA Roll Bending Calculator conic bending capacities depends on the angle and half value of mentioned values above Models and mean converse ordinary to see history to work with a definitionals.



orem nm HRB-4R RECTILINEAR ROLLS SYS Top Roll: Ø 460-Ø760 mm Drive:All Rolls

HRB-3 Series Plate Rolls

"Fast, Accurate and Easy to Operate"

Hydraulics Plate 3-Roll Bending Machine Flexiblity of 3 roll for medium sizes by Durma technology Prebending of both the leading and trailing edge



Flexible machine for meditum to thick material

Cost effective solutions for large diameters

Wide working range

Excellent for rolling cones

Great value for precision and reliability

All rolls are driven with superior torque and speed

Standard Equipments

PLC control system
Conical bending
Induction hardened rolls
Stress relieved steel construction body

High tensile carbon steel rolls

Sealed spherical roller bearings

3 rolls drive system

Fixed top roll and hydraulic opening cover Welding possibility on the machine

Electronic synchronized rolls

Overload protection

Safety wire around the machine and emergency

stop button on control panel

Manual lubrication

User manual

CE

HRB-3 Technical Specifications

		Min. Int. Dia ØDmin											ter		
		Ødx5	Ødx3	Ødx1,5										diameter	
HRB-3 Serie	Bending Lenght	Bending Capacities	Bending Capacities	Pre-Bending Capacities	Top Roll	Side Rolls	Max. Pass Through	Lenght	Width	Height	Working Height	Weight	Motor Power	Min. Additional top roll dia	Hydraulic Tank Capacity
	L (mm)	S (mm)	S (mm)	s (mm)	Ød (mm)	Ø (mm)	A (mm)	U (mm)	G (mm)	Y (mm)	C (mm)	(kg)	(kW)	Ø (mm)	I
HRB-3 2013	2050	15	13	10	230	200	70	3830	1160	1180	825	3800	11	200	160
HRB-3 2016	2050	18	16	13	270	250	140	4260	1660	1590	1155	6850	15	270	400
HRB-3 2510	2550	12	10	8	230	200	70	4330	1160	1180	825	4350	11	200	160
HRB-3 3010	3100	12	10	8	270	250	140	5310	1660	1590	1155	8280	11	270	400
HRB-3 3013	3100	15	13	10	300	270	115	5310	1660	1590	1140	9200	15	270	400
HRB-3 3016	3100	18	16	13	330	290	90	5310	1660	1590	1125	9850	18.5	270	400
HRB-3 3020	3100	22	20	16	360	330	195	5560	2060	2050	1510	14900	22	360	600
HRB-3 3025	3100	28	25	20	400	350	165	5560	2060	2050	1490	16150	30	360	600

The mentioned values above is only works for 240 N/mm² Different material and widths; can be calculated by DURMA Roll Bending Calculator Conic bending capacities depends on the angle and half value of mentioned values abo

Optional Equipments

Polished rolls

Adjustable turning speed

Vertical or horizontal working position

Hydraulic vertical support preparation (Full / Mechanical)

Hydraulic vertical support

Hydraulic Side support preparation (Full / Mechanical)

Hydraulic side supports

Hydraulic side supports with double joint

Interchangable top roll

Longer rolls for profile bending and special bending rolls

Oil cooling

Oil heating

Automatic centralized lubrication system

Plate feeding platform with alignment unit

Special plate support systems

Loading, unloading systems

Seperate power cabinet



PLANETARY ROLLS SYSTEM Top Roll: Ø200-Ø430 mm Drive: All Rolls

MRB-S Series Plate Rolls

Motorised Assymetrical 3 Roll Machine

Especially for thinner sheets with small lot sizes Easy prebending thanks to top & bottom rolls tighten the workplace Cost-oriented solutions for small and medium enterprises Wide range of industrial usage



MRB-S	Unit	1506	2005	2006	2504	2506	2508	3004	3006
Bending Length	mm	1530	2030	2030	2530	2530	2530	3030	3030
Bending Capacity	mm	6	5	6	4	6	8	4	6
Pre Bending	mm	4	4	5	3	4	6	2	4
Tolp roll Ø	mm	150	160	170	170	190	220	180	220
Motor Pover	kW	4	4	4	4	5,5	5,5	4	5,5
Length	mm	3100	3600	3600	4100	4250	4250	4600	4750
Height	mm	1120	1120	1120	1120	1200	1200	1120	1200
Width	mm	1020	1020	1020	1020	1150	1150	1020	1150
Weight	kg	2100	2300	2400	2700	3750	4430	4250	4920

Standard Equipment

CE Conical bending Motorised back roll Top & Bottom rolls grear drriven Pendant command panel SAE 1050 steel rools Induction hardened rolls Stress relieved steel construction Support on 2,5 and 3 m machines Brake system for precise bendings

Optional Equipment

Digital readout Motorised bottom roll tightening Ground rolls Roll extention for profile bending Special rolls for profile bending Special packing for overseas shipments

MRB Series Plate Rolls

Motorised 3 Roll Machine

MRB Series	Unit	1004	1204	1503	1504	2004
Bending Length	mm	1030	1280	1530	1530	2030
Bending Capacity	mm	4	4	3	4	4
Pre Bending	mm	3	3	2	3	2,5
Tolp roll Ø	mm	110	120	110	130	140
Motor Pover	kW	2,2	2,2	2,2	2,2	2,2
Length	mm	1900	2150	2400	2400	2900
Height	mm	1120	1120	1120	1120	1120
Width	mm	940	940	940	940	940
Weight	kg	1195	1345	1388	1425	1565

Standard Equipment

CE Conical bending Motorised back roll Top & Bottom rolls grear drriven Pendant command panel SAE 1050 steel rools Induction hardened rolls Stress relieved steel construction Support on 2,5 and 3 m machines Brake system for precise bendings

Optional Equipment

Digital readout Motorised bottom roll tightening Ground rolls Roll extention for profile bending Special rolls for profile bending Special packing for overseas shipments

Fast on Service and Spare Parts

DURMA provides the best level of service and spare parts with qualified personnel and spare parts in stock. Our experienced and professional service personnel are always ready at your service. Our professional training and application enriched courses will give you an advantage to use our machinery.



Consultancy



Spare Parts





Software

After Sales Service



Service Agreements





Training



Flexible Solution


DURMA



PANEL BENDER



PUNCH



PRESS BRAKE



VARIABLE RAKE SHEAR




PLASMA



L ANGLE PROCESSING CENTER



TUBE LASER CUTTING



FIBER LASER



IRON WORKER



POWER OPERATED SHEAR



ROLL BENDING



PROFILE BENDING



CORNER NOTCHER

DURMA

Today, Tomorrow, Forever...

HRB SERIES
Plate Roll Bending

MRB & MRB-S SERIES Motorised Plate Roll Bending